Page 1 of 1

Riverside FURNITURE it infontage functions

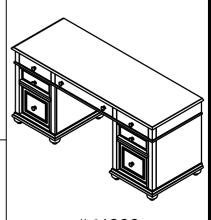
Regency
Home Office
Assembly Instructions

Made in Viet Nam

Warning:

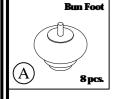
- Be sure to check all packing material carefully for small parts, which may have come loose inside the carton during shipment.
- To prevent possible scratches and damage, this furniture **MUST BE ASSEMBLED BY TWO PEOPLE** on a soft surface such as a blanket or carpet.

Important Use Information: We recommend using coasters, placemats and trivets when placing hot or cold containers on this item. It is also recommended to quickly cleanup any spills to minimize exposure to moisture. Doing so will prolong the life and look of the item for many years.

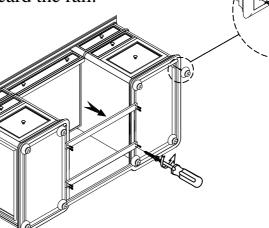


#64333 Credenza Desk

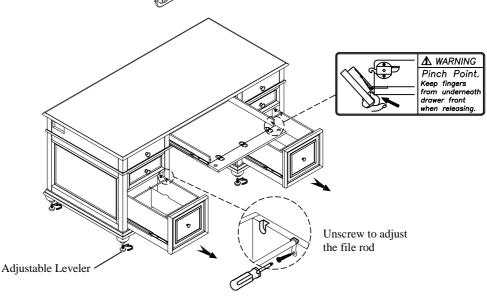
Components and Hardware List



Step 1: Remove shipping brace by removing screws as shown. Discard the rail.



Step 2



The File Drawers can be set up to use either Letter or Legal size hanging file folders using the File Rods installed in the file drawers.